

#### PRO-Q28ARQ28JU-AOC7M

Arista Networks® to Juniper Networks® Compatible 100GBase-AOC QSFP28 Active Optical Cable (850nm, MMF, 7m)

#### **Features**

- QSFP28 MSA compliant
- Supports 103.1Gbps aggregate bit rate
- Four independent full-duplex channels
- 4x25G electrical interface (OIF CEI-28G-VSR)
- Single 3.3V power supply
- Operating case temperature: 0 to 70 Celsius
- RoHS Compliant and Lead Free
- Maximum power consumption 2.5W each terminal



## **Applications:**

- 100GBase Ethernet
- InfiniBand EDR

#### **Product Description**

This Arista Networks® to Juniper Networks® dual oem compatible 100GBase-AOC QSFP28 to QSFP28 active optical cable has a maximum reach of 7.0m (23.0ft). It is 100% Arista Networks® to Juniper Networks® compatible and has been programmed, uniquely serialized, data-traffic and application tested to ensure that it is compliant and functional. This cable will initialize and perform identically to Arista Networks® and Juniper Networks®'s individual cables and is built to meet or exceed OEM specifications. This product complies with MSA (Multi-Source Agreement) standards and is TAA (Trade Acts Agreement) compliant. We stand behind the quality of our products and proudly offer a limited lifetime warranty.

Proline's transceivers are RoHS compliant and lead-free.

TAA refers to the Trade Agreements Act (19 U.S.C. & 2501-2581), which is intended to foster fair and open international trade. TAA requires that the U.S. Government may acquire only "U.S. – made or designated country end products.



# **General Specifications**

Parameter	Symbol	Min.	Тур.	Max.	Unit
Storage Temperature	Tstg	-40		85	°C
Operating Case Temperature	Тс	0		70	
Power Supply Voltage	Vcc	-0.5		3.6	V
Relative Humidity (Non-Condensing)	RH	0		85	%

## **Electrical Characteristics**

Parameter	Test Point	Min.	Тур.	Max.	Unit	Notes			
Power Consumption				2.5	W	1			
Supply Current	Icc			757	mA	1			
Power Supply Voltage	Vcc	3.135	3.3	3.465	V				
Data Rate Per Lane			25.78125		Gbps				
Data Rate Accuracy		-100		100	ppm				
Control Input Voltage - High		2		Vcc	V				
Control Input Voltage - Low		0		0.8	V				
Transmitter (Per Lane)	Transmitter (Per Lane)								
Overload Differential Voltage	TP1a	900			mV				
Common-Mode Voltage (Vcm)	TP1	-350		2825	mV	2			
Differential Termination Resistance Mismatch	TP1			10	%	At 1MHz			
Differential Return Loss (SDD11)	TP1			See CEI- 28G0VSR Equation 13-19	dB				
Common-Mode to Differential Conversion and Differential to Common-Mode Conversion	TP1			See CEI- 28G-VSR Equation 13-20	dB				
Stressed Input Test	TP1a	See CEI-28G- VSR Section 13.3.11.2.1							
Receiver (Per Lane)									
Differential Voltage (Pk-Pk)	TP4			900	mV				
Common-Mode Voltage (Vcm)	TP4	-350		2850	mV	2			
Common-Mode Noise (RMS)	TP4			17.5	mV				
Differential Termination Resistance Mismatch	TP4			10	%	At 1MHz			

Differential Return Loss (SDD22)	TP4		See CEI- 28G-VSR Equation 13-19	dB	
Common-Mode to Differential Conversion and Differential to Common-Mode Conversion (SCC22)	TP4		-2	dB	3
Transition Time (20-80%)	TP4	9.5		ps	
Vertical Eye Closure (VEC)	TP4		5.5	dB	
Eye Width at 10 <sup>-15</sup> Probability (EW15)	TP4	0.57		UI	
Eye Height at 10 <sup>-15</sup> Probability (EH15)	TP4	0.57		UI	

### Notes:

- 1. Per terminal.
- 2. Vcm is generated by the host. Specification includes the effects of ground offset voltage.
- 3. From 250MHz to 30GHz.

# **Pin Descriptions**


Pin	Logic	Symbol	Name/Description	Notes
1		GND	Module Ground.	1
2	CML-I	Tx2-	Transmitter Inverted Data Input.	
3	CML-I	Tx2+	Transmitter Non-Inverted Data Input.	
4		GND	Module Ground.	1
5	CML-I	Tx4-	Transmitter Inverted Data Input.	
6	CML-I	Tx4+	Transmitter Non-Inverted Data Input.	
7		GND	Module Ground.	1
8	LVTTL-I	ModSelL	Module Select.	2
9	LVTTL-I	ResetL	Module Reset.	2
10		VccRx	+3.3V Receiver Power Supply.	
11	LVCMOS-I	SCL	2-Wire Serial Interface Clock.	2
12	LVCMOS-I/O	SDA	2-Wire Serial Interface Data.	2
13		GND	Module Ground.	1
14	CML-O	Rx3+	Receiver Non-Inverted Data Output.	
15	CML-O	Rx3-	Receiver Inverted Data Output.	
16		GND	Module Ground.	1
17	CML-O	Rx1+	Receiver Non-Inverted Data Output.	
18	CML-O	Rx1-	Receiver Inverted Data Output.	
19		GND	Module Ground.	1
20		GND	Module Ground.	1

21	CML-O	Rx2-	Receiver Inverted Data Output.	
22	CML-O	Rx2+	Receiver Non-Inverted Data Output.	
23		GND	Module Ground.	1
24	CML-O	Rx4-	Receiver Inverted Data Output.	
25	CML-O	Rx4+	Receiver Non-Inverted Data Output.	
26		GND	Module Ground.	1
27	LVTTL-O	ModPrsL	Module Present. Internally pulled down to the GND.	
28	LVTTL-O	IntL	Interrupt output should be pulled up on the host board.	2
29		VccTx	+3.3V Transmitter Power Supply.	
30		Vcc1	+3.3V Power Supply.	
31	LVTTL-I	LPMode	Low-Power Mode.	2
32		GND	Module Ground.	1
33	CML-I	Tx3+	Transmitter Non-Inverted Data Input.	
34	CML-I	Tx3-	Transmitter Inverted Data Input.	
35		GND	Module Ground.	1
36	CML-I	Tx1+	Transmitter Non-Inverted Data Input.	
37	CML-I	Tx1-	Transmitter Inverted Data Input.	
38		GND	Module Ground.	1


#### Notes:

- 1. The module circuit ground is isolated from the module chassis ground within the module.
- 2. Open collector. Should be pulled up with  $4.7k\Omega$  to  $10k\Omega$  on the host board to a voltage between 3.15V and 3.6V.

### **Electrical Pin-Out Details**

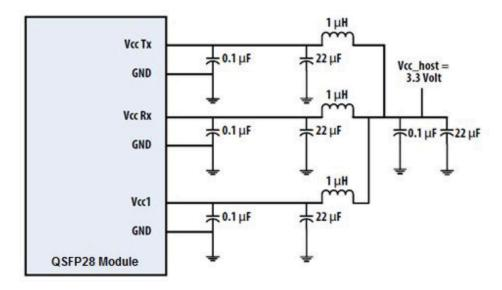


Top Side Viewed from Top

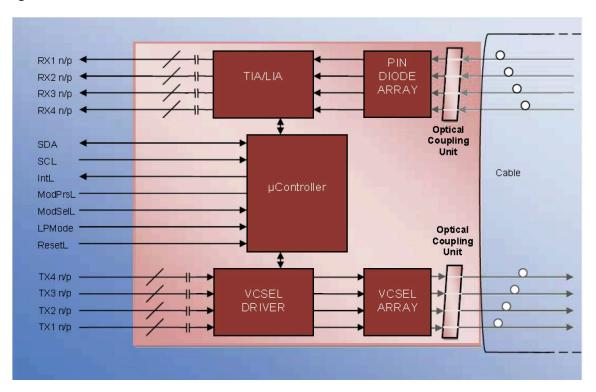


Bottom Side Viewed from Bottom

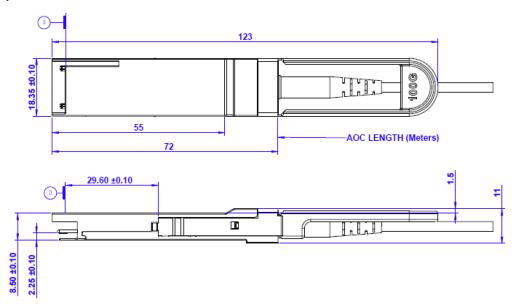
## **Recommended Power Supply Filter**



## **Block Diagram**



# **Mechanical Specifications**



#### **About Us:**

Proline Options is one of North America's leading providers of transceivers and high speed cabling. With a reputation for quality, tested products that cover the connectivity spectrum, Proline Options has a solution for you regardless of the specification.

At Proline Options, every product is tested in its intended application - never batch or spec tested only. We run bandwidth, distance and IOS network tests. We have documented an impressive 0.03% failure rate over the last 10 years. To continue this rate of success we invest millions annually in our own on-site testing lab.



Tel: 855.933.3223

Email: sales@prolineoptions.com

Email: techsupport@prolineoptions.com Web: https://www.prolineoptions.com